

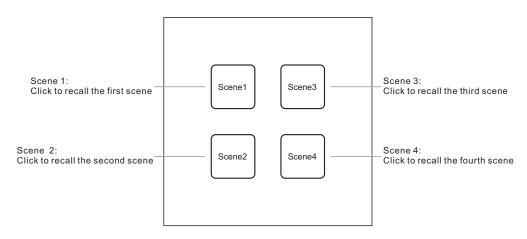




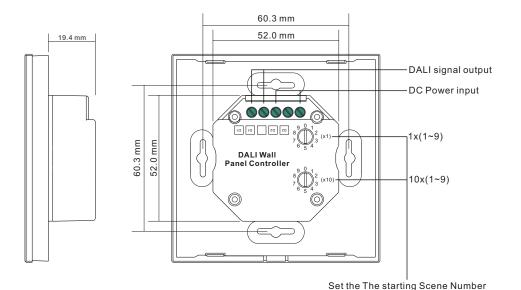


Important: Read All Instructions Prior to Installation

Function introduction



Front side



Product Data

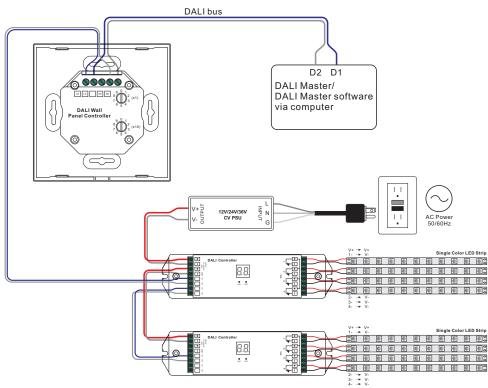
| Output Signal | DALI signal |
|-----------------------|----------------------|
| Power Supply | Provided by DALI bus |
| Power consumption | 4 mA |
| Operating temperature | 0-40°C |
| Relative humidity | 8% to 80% |
| Dimensions | 86x86x29.1mm |

- · Touch sensitive
- Glass interface(white & black)
- Comply to DALI standard protocol IEC 62386-102,IEC 62386-207 and in compliance with DALI products from other international incorporation.
- · With bus detective function, one channel DALI bus can install multiple dimmer switchs.
- · Enable to select 4 different scene addresses for controlling by encoding switch.
- Waterproof grade: IP20

Safety & Warnings

- DO NOT install with power applied to device.
- DO NOT expose the device to moisture.

Wiring diagram



Operation

- Set starting scene number for DALI masters

 1. Set the starting number "X" on the DALI controller (with 16 scenes)
- 2. Scene 1 control X scene. Scene 2 control X+1 scene. Scene 3 control X+2 scene, Scene 4 control X+3 scene

Installation