

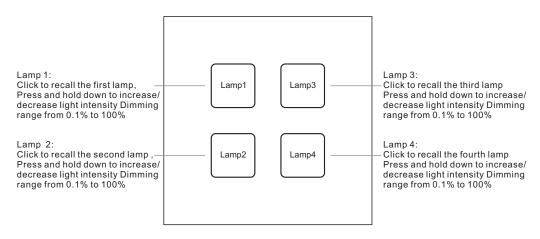




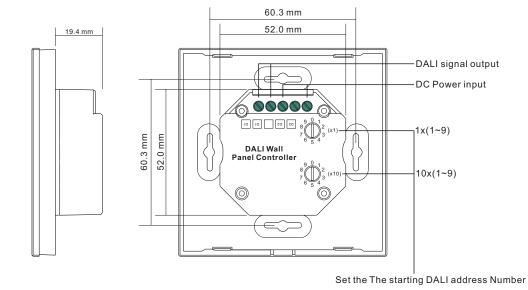


Important: Read All Instructions Prior to Installation

### **Function introduction**



Front side



## **Product Data**

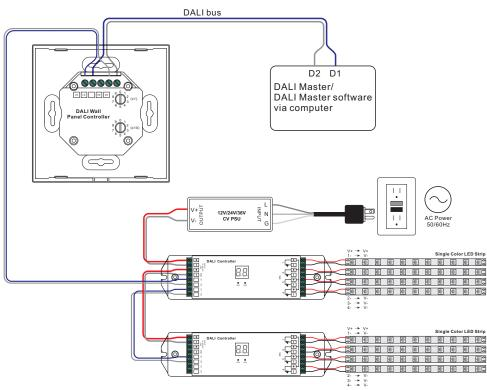
Output Signal	DALI signal
Power Supply	Provided by DALI bus
Power consumption	4 mA
Operating temperature	0-40°C
Relative humidity	8% to 80%
Dimensions	86x86x29.1mm

- · Touch sensitive
- · Glass interface(white & black)
- Comply to DALI standard protocol IEC 62386-102,IEC 62386-207 and in compliance with DALI products from other international incorporation.
- With bus detective function, one channel DALI bus can install multiple dimmer switchs.
- · Enable to select 4 different lamp addresses for controlling by encoding switch.
- Waterproof grade: IP20

# Safety & Warnings

- DO NOT install with power applied to device.
- DO NOT expose the device to moisture.

### Wiring diagram



### Operation

### Set starting DALI address number for DALI masters

- 1. Set the starting number "X" on the DALI controller (with 64 DALI addresses)
- 2. Lamp 1 control X DALI address, Lamp 2 control X+1 DALI address, Lamp 3 control X+2 DALI address, Lamp 4 control X+3 DALI address

# Installation